# © August 2017 | IJIRT | Volume 4 Issue 3 | ISSN: 2349-6002 Planning, Scheduling and Resource Optimization for Road Construction Using Primavera

Sushma.H<sup>1</sup>, Mrs .Bhavya.S<sup>2</sup>, Mr Rajeeva S.J<sup>3</sup>, Mr G. Narayan<sup>4</sup> <sup>1</sup>M Tech Student, DEPARTMENT OF CIVIL ENGINEERING, <sup>2,3</sup>Assistant Professor, DEPARTMENT OF CIVIL ENGINEERING, <sup>4</sup>Head of the Department, DEPARTMENT OF CIVIL ENGINEERING, S.J.C.I.T, CHICKBALLAPUR, KARNATAKA, INDIA

Abstract- The infrastructure development plays an important role in development of country. Road transport plays an important role in economic growth for a developing country like India. The construction of roads brings about a variety of benefits by all the sectors of economy. Highway constructions are the vardstick to measure the development of country. Project management is the main key role in the construction industry. Any construction project requires proper planning and scheduling for its completion within time and cost. In this project the popular primavera tool/software is used. Planning and scheduling is very important in construction projects for reducing and controlling delays of the project. Substantial amount of time, money, resources are wasted each year in a construction industry due to improper planning and scheduling. With globalization the construction projects have become vast and complex. Planning of such requires huge amount of paper work, which can be reduced with the help of project planning software. Providing good planning, sufficient of flow of resources to a project can be automatically achieved desired result.

*Index Terms-* Highway Construction, Planning, Scheduling, Resources, Primavera

I. INTRODUCTION

#### **1.1 GENERAL**

The development of infrastructure plays a main role for the development of country. The important part of economic growth of the country depends on the road transportation. The construction projects like road construction needs a careful attention while planning as well it requires a very huge amount of resources. As it's known the road construction projects is different from one another as there will be changes in place, situation, weather condition by seeing all this it is very tedious in planning and allocating resources as the resources are repetitively used in the execution of the project. The time taken for the construction of road projects at the beginning of 19th century took a very long duration because of lack in techniques used which leads to wastage of money, time as well as the resources used for construction. As the days passed their we saw the improvement in the construction technologies used which could complete the project with the appropriate usage of money, time and resources for this improvements their comes the proper project management tools which would help in planning, scheduling and resource allocating one such tool is Primavera P6.

#### **1.2PROJECT MANAGEMENT**

Project management could play a very important role in the construction industry. By using these management tools it will be very helpful to execute the project in a very economical way as well with the limited duration with usage of optimum resources. This also enables to store the information and manage the project in a central location .The project management consist of balancing the needs which could be identifiable or unidentified expectation of the stake holders by giving the quality, scope, and time of the project.

The project management uses the information and turns it in a manner for execution in a skilled way with lot of strategies to satisfy the requirement of the construction projects. Every project has main goals to achieve that are

- $\Box$  On time completion of the project
- □ Optimum usage of the resources
- □ Within the minimum investment

The goal of project planning is to create a work chart with the activities which should be done on after another with a proper date of start and completion. By scheduling we could know the activities which are in a crucial position where it should be started and completed within the duration so that it will not affect the project completion duration. The allocation of the resources required for the project activities will cut down the wastage of materials which could affect the funds that are allocated for the resources in a project.

### II. LITERATURE REVIEW

"Preplanning And Scheduling Of Road Construction By Using PPM" T Subramani, M.Shekar International Journal Of Application Or Innovation In Engineering Management Volume 4 Issue 5, May 2015.Planning project management is required to give complete project management solution , helps to schedules the working period in a proper manner and also purchase the goods at the right time. Advantages of using this software are having flexibility to manage multiple projects in centralized location and determine who can access each project.

"Schedule and Resources Optimization Using Primavera In Metro Rail Project" T.Shiva Nagaraju And Sri Lakshmana Kumar IRF International Conference nd 22 May 2016The main objective was to understand the role of scheduling and proper usage resources to timely completion of a construction project. Results showed the drawbacks of the present project management system in station work project and the importance of efficient planning, as well as the need and effectiveness of project management software like Primavera P6 in a construction project.

**"A study on resource planning in highway construction projects"** k swarna kumari and j vikranth international journal of engineering research and application volume 2, issue 4 july –august 2012The present construction practices in India is still adopt the methodology of as and when required resource management. Which results in Lack of professionalism , training programs no real time records. equipment cost for any project comprises of mainly 20-30% of project cost .

man power planning is the process by which an organization ensures that it has the right number and right kind of people at the right place at right time. Which all should be controlled by proper allocation of resources so that effectively and efficiently works can be completed.

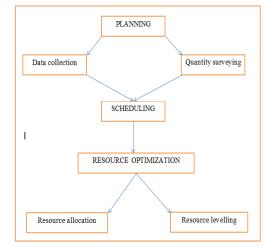
### III. OBJECTIVES OF THE PROJECT

The objective of the project is to complete the construction project as indicated time period with specified date and proper usage of funding and number of resources.to accomplish the project successfully some of the objective goals set are

- Planning and scheduling of the activities of the project
- To adopt the proper activity sequencing by assigning proper relationship between activities
- Identifying the activities which could be start parallel so that the duration could be reduced
- To allocate the resources effectively for usage of available equipment's and material's
- To know the primavera is helpful in the construction and execution of project.

### IV. METHODOLOGY

The methodology used in this project is divided into 3 main phases. By adopting planning and scheduling the activities critical path will be obtained by schedule reports by logical relationship which will be helpful in execution. Resource availability can be known and assigned, analysed and levelling will be done. The results obtained are concluded. The entire project is integrated with Primavera and reports are generated. Following flow chart explains the phases.



Flow Chart 4.1 Showing the Phases of Methodology

### **4.1 PLANNING**

Data collections for the project involves collecting the data required like drawings and for each the quantities are

calculated are shown in below tables. The project which I have selected is Improvements and widening to 4-lane of kotekar-pathuru road (MDR) from 12.76 to 14.35 in front

of Infosys campus at mudipi in bantwal taluk ( kambalapadavu dwara to sambarthota ) which also includes construction of culverts, retaining walls, CC drain and service road From India International infrastructure Engineers(IIIE) limited M.G.Road.

### 4.1.1 List Of Datas

1. Drawings

- Cross section infront of road
- Cross section in other location
- Cross section of retaining wall
- Cross section details of culvert with 600mm dia pipe
- Cross section details of culvert with 900mm dia pipe
- Cross section details of culvert with 1200mm dia pipe
- 2. Quantities of materials
  - Quantities of main 4 lane road construction
  - Quantities of culvert
  - Quantitites of retaining wall
  - Quantities of road furnitures
  - Quantittites of CCdrain
  - Quantities of service road
- 3. Scheduling details
  - Date of start
  - Date of completion
  - Duration of activities
- 4. List of reources used for the project

### **4.2 SCHEDULING**

After collecting drawings and preparing quantities the activities are known. Now the scheduling is done in primavera software. The scheduling procedure in primavera is as follows

- Creating Enterprise Project Structure (EPS)
- Creating users and user preferences
- Creating Organisation Breakdown Structure (OBS)
- Creating Projects
- Creating Calendar's And Assigning
- Creating Work Breakdown Structure (WBS)
- Creating Activities Under WBS
- Creating activities
- Establishing Relationship Between Activities
- Scheduling of activities

Knowing Grand Summary with Gantt chart

One of the methods used for scheduling is critical path method (CPM) that which defines the project activities, activity duration and relationship between activities. The schedule of activities connects the activities in a project to calculate the total duration required to complete.by scheduling we could identify the reasons for delay which occurs in a project. It also makes easy for tracking a particular project which gives a legal proof.

In a project scheduling is listing of milestones for project activities, milestones with intended start and finish dates which helps for the site engineers to execute the project easily by knowing the upcoming activity and requirements for the activity which makes the project to move on without any disturbance.

By adopting and executing proper scheduling predicting of the upcoming workloads can be known and handled accordingly to the situations. It's very useful in knowing the requirements of equipment's which are required for the upcoming activity

Primavera is a project management program which is designed to assist project managers in developing plans, assigning resources to tasks, managing budgets, tracking progress and analysing workloads. It also helps to effectively implement their strategies and can achieve the goal.

### Benefits of primavera software

- Plan, schedule and monitor the huge and complex construction projects
- Risk Analysing of projects
- Resource optimization for projects
- Delay analysis for the project
- Project activities relating
- Tracking the projects to know the current scenario
- Communication between the team members for the project is easy
- Helpful to know the further activities which has to be carried out
- Security level is well organised within the company



Fig 4.2.1 Window Staring Of Primavera P6 Software

Layout: Projects Grouped by Status     Project ID     Project Name	Enterprise Project Structure (EPS)	×	
		Close	
NEWEPS     IIIE     A NEWEPS-1     BYPASS CONSTRU(	✓ Display: EPS           EPS ID         E	Close	
NEWER 3-1 BTPASS CONSTRUCT	NEWEPS     IE     NEWEPS-1     BYPASS CONSTRUCTION	🗋 Add	
NEWPROJ-1 HDBP	NEWEPS-1 BYPASS CONSTRUCTION	× Delete	
Mangalore Mangalore     MewEPS-2 (New EPS)		γ, Cut	
🚔 Mangalore-1 Mangalore		Сору	
🗎 Mangalore-2 Mangalore 🗎 Mangal Mangal		Paste	
		(?) Help	
General Dates Notebook Budget Log Spending Plan Buc			
Schedule Dates		Dates	
Planned Start	EPS ID EPS Name	Start	
06-Jun-16 00:00	NEWEPS		
Data Date	Responsible Manager	Finish	
Actual Start			

Fig 4.2.2 Window Showing the Entering Of Enterprises Project Structure

o x

	1.67					 ۵	_
Name Start	EEO DRECTOR OF GENERAL DRECTOR ANALGER 1-1 DRECTMANAGER 1-1 DRECTMANAGER 2-2 ROJECT MANAGER 2-2 General ENGNEER 2-2 Description	E Users SUSHMA H	× ×	Close Add Del. / Merge Cut Copy Paste W Help			

Fig 4.2.3 window showing the entering of Organization Breakdown Structure

Projects						Back Forward	d Home	P Dir.	He
6 B. 1: 5 &		<u> </u>						_	
V Layout: Projects Group								D	Add
Project ID	Project Name	Start	Finish	Data Date				×	Delet
	IIIE	06-Jun-16 09:00	16-Dec-17 18:00					×	Cut
-  NEWEPS-1	BYPASS CONSTRU	JC						-	
🗎 NEWPROJ	SIX LANE HUBLI DHARWA	D		16-Aug-16 00:00				8	Cop
NEWPROJ-1	HDBP			16-Aug-16 00:00				8	Past
Mangalore - Image A Mangalore - Image A Method A	Mangalore	06Jun-16 09:00	16-Dec-17 18:00	15-Apr-17 00:00					
- 📣 NEWEP 3-2	(New EPS) Mangalore	06-Jun-16 09:00	16-Dec-17 18:00	06Jun-16 09:00					
☐ Mangalore-2	Mangalore	000001110 03:00	10-060-17 10:00	15-Apr-17 00:00					
B 🗋 Mangal	Mangal			16-Apr-17 00:00					
	Budget Log   Spending Plan	Budget Summary   Fui	nding Codes Defa	ults Resources Settings Calcu	lations				
						Anticipated Dates			
Schedule Dates						Anticipated Dates			
Schedule Dates Planned Start		Mus	st Finish By			Anticipated Dates Anticipated Start			
Schedule Dates Planned Start 06-Jun-16 00:00						Anticipated Start			
Schedule Dates Planned Start		Mus Fini							
Schedule Dates Planned Start 06-Jun-16 00:00						Anticipated Start			
Schedule Dates Planned Start 06-Jun-16 00:00						Anticipated Start			
Schedule Dates Planned Start 06-Jun-16 00:00		Fini				Anticipated Start			
Schedule Dates Planned Start [06-Jun-16 00:00 Data Date		Fini	sh			Anticipated Start			
Schedule Dates Planned Start [06-Jun-16 00:00 Data Date		Fini	sh			Anticipated Start			
Schedule Dates Planned Start [06-Jun-16 00:00 Data Date		Fini	sh			Anticipated Start			
Schedule Dates Planned Start [06-Jun-16 00:00 Data Date		Fini	sh			Anticipated Start			

Fig 4.2.4 Window Showing the Entry of Projects with Location

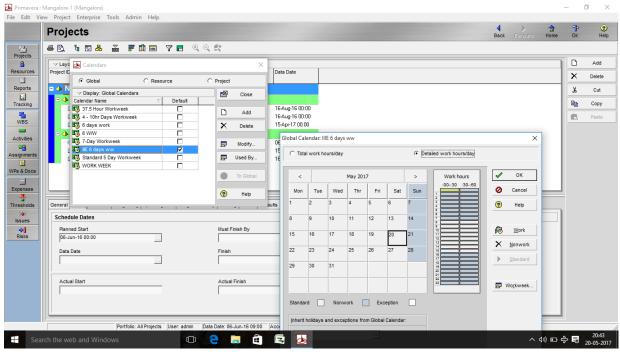


Fig 4.2.5 Window Showing the Creating Of Calendar as Per the Project Need

Wor	rk Breakdown Structure					Back Forward Home	P Dir.	🕐 Help
Nojecis Sacures Sac	Is       E       Is       Is	Tetal Activities 73 73 9 2 2 5 5 6 3 12 3 12 3 3 1 4	Urr 3, 201 Jun Jul Aug 7 07-Sep-16.091	Sep         Oct         Nov           06-Sep-16 18:00         21-N           0         22-Nov-16 09:00         21-N	Otr 1, 2017           Dec         Jan         Feb           23Jan-17 16         23Jan-17 16           24Jan-17 09:00         23Jan-17 16           24Jan-17 09:00         15F           27Jan-17 09:00         15F           02-Feb-17 09:00         15F           02-Feb-17 09:00         15F           03-Feb-17 09:00         15F           14-Feb-17 09:00         16F	Back Forward Home Otr 2, 2 Mar Apr May	Dir.	
resholds	Mengakore-1.1 Retaining wall Mengakore-1.6 Cc dain Mengakore-1.4 Road furnitures Mengakore-1.7 Service Road	8 8 8	<		24Jan-17 09.00	(b) ~		20:29

Fig 4.2.6 Window Showing the Work Breakdown Structure

	s 🖻	E 🗗 🗣	° • • • • • • • • •	🍝 루 🛍 🔲 🦷	7 🖻	R 🐘 🕅	• • •	₿¢				
	⊂ Lay	out: Classic WBS	Layout	Filter: All Activities								n
	Activity	D	Activity Name	Budgeted Total Cost	Original Duration	Remaining Duration	Schedule % Complete	Start	Finish	Resources		×
	= T(	otal		Rs127,583,950	480	480	0%	06-Jun-16 09:00	16-Dec-17 18:00			
-11	-	Mangalore		Rs127.583.950	480	480	0%	06Jun-16 09:00	16-Dec-17 18:00			*
			ormation	Rs15.810.100	199	199	0%	06Jun-16 09:00	23Jan-17 18:00			
-11		E Excavation		Rs8.466.250	80	80		06Jun-16 09:00	06-Sep-16 18:00			_
		A1000	In soil	Rs2.852.500	35	35	0%	06-Jun-16 09:00	15-Jul-16 18:00	JCB, 6wheeler tipper, 10wheeler tipper, L		
		A1010	In Hard Rock	Rs5,613,750	45	45	0%	16-Jul-16 09:00	06-Sep-16 18:00	JCB, Hitachi breakers, 6wheeler tipper, 1		
		Embakme	nt construction	Rs4,830,000	65	65	0%	07-Sep-16 09:00	21-Nov-16 18:00			8
		A1020	Material Deposited	Rs2,040,000	25	25		07-Sep-16 09:00	05-Oct-16 18:00	6wheeler tipper, 10wheeler tipper, vibratc		8
5		A1030	Gravel or Murrum	Rs2,790,000	40	40		06-0 ct-16 09:00	21-Nov-16 18:00	mason, Unskilled Labor, site engineer, Pr		
			Construction	Rs2,513,850				22-Nov-16 09:00	23Jan-17 18:00			8
		A1040	In front of gate	Rs111,000	5	5		22-Nov-16 09:00	26-Nov-16 18:00	mason, Unskilled Labor, site engineer, vit		
		A1041	Other location	Rs400,800	12	12		28-Nov-16 09:00	10-Dec-16 18:00	mason, Unskilled Labor, vibrator roller, sit		-\$
		A1050	For 12 metre carriage way	Rs66,800	2	2		12-Dec-16 09:00	13-Dec-16 18:00	mason, Unskilled Labor, site engineer, vit		
		A1660	Earthen Shoulder	Rs334,000	10	10		14-Dec-16 09:00	24-Dec-16 18:00	mason, Unskilled Labor, site engineer, vit		
		A1670	Scarifying Bitumonous	Rs1,601,250	25	25		26-Dec-16 09:00	23Jan-17 18:00	mason, Unskilled Labor, site engineer, Mi		-
	•		d Base(WMM)	Rs52,766,050	40	40		24-Jan-17 09:00	10-Mar-17 18:00			2
		Granualr S		Rs22,630,050	20			24Jan-17 09:00	15-Feb-17 18:00 31 Jan-17 18:00	GRANULAR SUB BASE, vibrator roller, S		
		A1060 A1070	In front of gate Other location	Rs3,091,350 Rs18,326,250	7	7 20		24Jan-17 09:00 24Jan-17 09:00	15-Feb-17 18:00	mason, Unskilled Labor, site engineer, Sr		
		A1070	For 12 metre carriage way	Rs1,212,450	20	20		24-Jan-17 09:00	26Jan-17 18:00	mason, Unskilled Labor, site engineer, Sr mason, Unskilled Labor, site engineer, Sr		
		Wet Mix M		R\$1,212,450 R\$30,136,000	37	37		24Jan-17 03:00	10-Mar-17 18:00	masun, unskileu Labor, sile engrieer, sr	4	
		A1090	In front of gate	Rs3.808.000	10	10		01-Feb-17 09:00	11-Feb-17 18:00	mason, Unskilled Labor, site engineer, 6v		
		A1000	Other location	Rs24,624,000	20	20		16-Feb-17 09:00	10-Mar-17 18:00	mason, Unskilled Labor, site engineer, 6v		
		A1110	For 12 metre carriage way	Rs1,704,000	5	5		27-Jan-17 09:00	01-Feb-17 18:00	mason, Unskilled Labor, site engineer, 6v		
		Bitumuous V		Rs40.536.200	112	112		02-Feb-17 09:00	12Jun-17 18:00			
		Dense Bitu	Imunous Macadam	R \$8,990,000	52	52	0%	02-Feb-17 09:00	03-Apr-17 18:00		1	
	6	A1180	In front of gate	Rs1.558.000	10	10	0%	13-Feb-17 09:00	23-Feb-17 18:00	mason. Unskilled Labor. site engineer. hc	×   ×	

Fig 4.2.7 Window Showing the Activities of the Project

Primavera : Mangalore-1 (Mangalore)
File Edit View Project Enterprise Tools Admin Help

		<ul> <li>Layout: Cl</li> <li>tivity ID</li> </ul>	assic WBS L	evout										
ts		tivity ID			Filter: All Activities								0	Add
ces				Activity Name	Budgeted Total Cost		Remaining Duration	Schedule % Complete	Start	Finish	∧ ug 01 (TFSSMT	Aug 08 Aug 15	^ –	Delet
s		Total			Rs127,583,950	480	480	0%	06-Jun-16 09:00	16-Dec-17 18:00				
		= Man	galore		Rs127,583,950	480	480	0%	06Jun-16 09:00	16-Dec-17 18:00		_	*	Cut
g			rth work Fo	ormation	Rs15.810.100	199	199	0%	06Jun-16 09:00	23Jan-17 18:00		_	6	Copy
			Excavation		Rs8,466,250	80	80	0%	06Jun-16 09:00	06-Sep-16 18:00		_		
			A1000	In soil	Rs2,852,500	35	35	0%	06Jun-16 09:00	15Jul-16 18:00				Paste
			A1010	In Hard Rock	Rs5,613,750				16Jul-16 09:00	06-Sep-16 18:00				
s		-		nt construction	Rs4,830,000				07-Sep-16 09:00	21-Nov-16 18:00			8	Resour
			A1020	Material Deposited	Rs2,040,000				07-Sep-16 09:00	05-Oct-16 18:00			😽	Rsrc by
nts	<		A1030	Gravel or Murrum	Rs2,790,000	40	40	0%	06-0ct-16 09:00	21-Nov-16 18:00	× <	>	×	
ocs	È	_										· · · · · · · · · · · · · · · · · · ·	_ 8	Role
				y A1010 In H	ard Rock	3 0 0003	Expenses	Summary			Project Mangalore-1			Activity
s	- II ri	Predecesso		, , ,				Successo			,		- 1 -	Predeces
ds						-	_			I			-	Success
		Project ID	WBS	Activity ID 7 Activity Nam alore-1.Es A1000 In soil	8	Relatio SS	ins La	Project ID	WBS alore- Mangalore-1.Ec	Activity ID Activity Name A1020 Material Depo		Relations Lag Activit	2	Step
		<					>	<				\$		
			ign 🚟	Remove GoTo				🐺 As	sign 🛱 Remove	GoTo				

Fig 4.2.8 Window Showing the Assigning Of Relationship

o ×

\_

🌛 Primavera :	Mangalore-1 (Ma	ngalore)													-	-	
File Edit Vi	ew Project Ent	terprise T	ools Admin Help														
	Activiti	es											4	. > .	<b>a</b>	¶P Dir.	3
													Back	Forward	Home	Dir.	Help
Projects	6 B. D	5 5	* 🗆 🖪 🖳 🔞 🧯	. 👗	F 🕅 📼 🛛 🖻 🖗 🗄	🏪 🌾 🔍 G	1.55										
B	✓ Layout: Clas				Filter: All Activities											D	Add
Resources	Activity ID		Activity Name		Budgeted Total Original Rer / Cost Duration D		Aug 08		ug 15 Ittele	Au	g 22	Aug 29	0 11 T	Sep 05	S A	x	Delete
	Total				Rs127.583.950 480	I F S S M	1 1 1 1 1 5 5	- m i lav	1 5	5 1 1 1 1	1 - 5 5 1		5 1 1	w      5  5	MIN	_	Delete
Reports	<ul> <li>Mang</li> </ul>	alore			Rs127,583,950 480		_	-			_		_	_		¥	Cut
Tracking		h work For	mation		Rs15,810,100 199		_	-			-			-	_		Сору
-	E Ex	cavation			R+8 466 250 80		_	-		_				06-Sep-16 18	:00, Exc	6	Paste
WBS			In soil	S	ichedule					×						-	Fabio
Activities			In Hard Rock construction				1	_	0	Cancel				In Hard Rock		8	Resources
Activities			Material Deposited		Project(s) to schedule		1		[		-		۱,	_	_	8	Rsrc by Role
Assignments			Gravel or Murrum		Current Data Date		06-Jun-16 09:00			Schedule						-	Raic by Role
			In front of gate			1			<b>1</b>	View Log	1					84	Roles
WPs & Docs			Other location	-	Project Forecast Start Date				•	Help							Activity Codes
Expenses		A1050	For 12 metre carriage way		_	,			_								Predecessors
		A1660	Earthen Shoulder		Set Data Date and Planned Start t	o Project Forecast :	Start during sche	duling		Options					~	-	
Thresholds	<				Log to file										>	2	Successors
Issues	✓ Display: Curr	rent Project's	1		D:\P3e35SP1\Project Manager\Sc	chedLog.txt										2	Steps
- Sues	Resource ID		Resource Name	`  1	1						2	Aug 29	SMT	Sep 05 WITESIS	A 2		
Risks	😤 mason		mason		% mason 06Jun-16 03.0   16-D		0 00 00 00 00 00	30 30 00	00 00 00	00 00 00		0 00 00 00 00 00			30 30 80		
	🍖 road marker		road marker		📲 A1000 06Jun-16 09:01 15Ju												
	🗞 Unskilled Lat		Unskilled Labor ROAD DELINATOR		A1010 16-Jul-16 09:00 06-Se A1020 07-Sep-16 09:0 05-0		0 00 00 00 00 00	00 00 00	20 20 20	00 00 00 00	0 00 00 0	0 00 00 00 00 00 00			20.20.04		
	Skilled Labor		Skiled Labor		A1020 07-Sep 16 09:0 05-0									20 30 30 30	30 30 80		
	BOUNDARY		BOUNDARY PILLAR		A1040 22-Nov-16 09:C 26-N												
	< l		· · · · · · · · · · · · · · · · · · ·		A1041 28-Nov-16 09:0 10-D												
	Display Activitie	es for select	ed	ī 📕	A1050 12-Dec-16 09:C 13-D												
	Resource			1	A1660 14-Dec-16 09:0 24-D	v											
		) / Joongini	ionio	<	>										~		
			Portfolio: All Projects User:	admin	Data Date: 06-Jun-16 09:00 Acce	ess Mode: Shared	Baseline: Curr	ent Projec	:t								1.
Sea				0[](	• 🗧 📃 🖨 🖪	3 🔼 🛽	<u>w</u>							^	4)) 월급 년	⊳ 🖪	11:16 21-05-2017

Fig 4.2.9Window Showing the Starting Of Scheduling

### 4.3 RESOURCE OPTIMAIZATION

Resource includes personnel as well as equipment that work on an activity across the project. Resources can be created according to the organization resource structure which helps for assigning the resources for each activity. This enables to schedule as well as plan the cost by role at the planning level of the project. The resources can be groped based on the categories so which helps to find easily while assigning to the activity.

Resources						Back Forward Home	9 D
V Display: Current Project	's Resources						ו
Resource D	Resource Name		1 Unit of Measure	Price / Unit Primary Role	Default Units / Time	^	· >
🍖 STREET LIGHT	STREET LIGHT	Material	nos	Rs4,000/nos	8.00/d		-
Roject Engineer	Project Engineer	Labor		Rs1,000/d	1.00/d		3
🗞 PAINT	PAINT	Material	Sqmt	Rs500/Sqmt	8.00/d		
🔏 JCB	JCB	Nonlabor		Rs7,500/d	1.00/d		6
😤 Hitachi breakers	Hitachi breakers	Nonlabor		Rs20,000/d	1.00/d		
😤 VIBRATOR	VIBRATOR	Nonlabor		Rs1,000/d	1.00/d		
🛞 loader	loader	Nonlabor		Rs18,000/d	1.00/d		11
😤 6 wheeler tipper	6wheeler tipper	Nonlabor		Rs7,000/d	1.00/d		1
🎊 10wheeler tipper	10wheeler tipper	Nonlabor		Rs12,000/d	1.00/d		
😤 tanker	tanker	Nonlabor		Rs12,000/d	1.00/d		
😤 grader	grader	Nonlabor		Rs1,500/d	1.00/d		
😤 vibrator roller	vibrator roller	Nonlabor		Rs750/d	1.00/d		
🛞 CONCRETE MIXER	CONCRETE MIXER	Nonlabor		Rs5,000/d	1.00/d		
🔗 hot mix plant	hot mix plant	Nonlabor		Rs750/d	1.00/d		
🔗 Smoth Wheel Rolloer	Smoth Wheel Rolloer	Nonlabor		Rs1,500/d	1.00/d		
👰 MechanicalPower	MechanicalPower	Nonlabor		Rs1,500/d	1.00/d		
K Msand	Msand	Material	loads	Rs40,000/loads	8.00/d		
🗞 cement	cement	Material	bags	Rs450/bags	8.00/d		
🍖 steel	steel	Material	tonnes	Rs30,000/tonnes	8.00/d		
🍖 coarse aggregate	coarse aggregate	Material	loads	Rs25,000/loads	8.00/d		
	AL SHUTTERING MATERIAL	Material	Sqmt	Rs1,250/Sqmt	8.00/d		
🍖 GSB	GRANULAR SUB BASE	Material	emt	Rs4,000/cmt	8.00/d		
🗞 WMM	WET MIX MACADEM	Material	omt	Rs4,000/cmt	8.00/d		
🗞 DBM	DENSE BITUMINOUS MACADEM	Material	cmt	Rs3,000/cmt	8.00/d		
🍖 BC	BITUMINOUS CONCRETE	Material	cmt	Rs1,000/cmt	8.00/d		
🗞 PC	PRIME COAT	Material	Sqmt	Rs500/Sqmt	8.00/d		
🗞 TC	TACK COAT	Material	Sqmt	Rs450/Sqmt	8.00/d		
General Codes Details I	Jnits & Prices Roles Notes Timeshee			·			]
		*					4

Fig 4.3.1 Window Showing the Resource Sheet

The resource calendars can also be assigned and define contact information, price over time for resources and roles. Unlimited resource coding can be done. Team leaders, resource manager and project managers of teams in and enterprise should jointly establish the resources required for the project. The project control co coordinator needs to participate in the process to make sure resources are distributed accordingly based on the availability. The

resources window can also be opened at global level without opening any project to know the availability of resources in company. Using unit and piece tab we can specify available quantities for the resource for the work. Setting up the limits helps you quickly identify the area where the resources are overloaded and can be handled easily

– n ×

Fig 4.3.2Window Showing the Entry of the Units for Resources

The units for the resources can be set by adding the required units in admin categories which appears with a tab when clicked on admin column. By selecting each activity the required resources are added with the quantity required for each activity.

Activity ID	DUT: Classic WBS La			Filter: All Activities									D	
		Activity Name		Budgeted Total	Original	Remaining Sche	dule % Start	Finish	Resour A	ug 01	Aug 08	^		
		1 1		Cost	Duration	Duration Co	mplete			TFSSI	TWTFS	S M 1	X	
	🖃 🛛 Granualr Su	b base		Rs22,630,050	20	20	0% 24Jan-17 09:00	15-Feb-17 18:00						-
	A1060	In front of gate		Rs3,091,350	7	7	0% 24Jan-17 09:00	31 Jan-17 18:00	GRANL				¥	
	A1070	Other location		Rs18,326,250	20	20	0% 24Jan-17 09:00	15-Feb-17 18:00	mason,				8	
	A1080	For 12 metre carriage	: way	Rs1,212,450	3	3	0% 24Jan-17 09:00	26Jan-17 18:00	mason,					_
	🖬 🛛 Wet Mix Ma			Rs30,136,000	37	37	0% 27Jan-17 09:00	10-Mar-17 18:00					18	
	A1090	In front of gate		R\$3,808,000	10	10	0% 01-Feb-17 09:00	11-Feb-17 18:00	mason,					
	A1100	Other location		Rs24,624,000	20	20	0% 16-Feb-17 09:00	10-Mar-17 18:00	mason,				8	
	A1110	For 12 metre carriage	: way	Rs1,704,000	5	5	0% 27-Jan-17 09:00	01-Feb-17 18:00	mason,					-
•	Bitumuous We			Rs40,536,200	112	112	0% 02-Feb-17 09:00	12Jun-17 18:00					8	R
		munous Macadam		Rs8,990,000	52	52	0% 02-Feb-17 09:00	03-Apr-17 18:00					84	
	A1180	In front of gate		Rs1,558,000	10	10	0% 13-Feb-17 09:00	23-Feb-17 18:00	mason,				-	_
	A1190	Other location		Rs6,728,000	20	20	0% 11-Mar-17 09:00	03-Apr-17 18:00	mason, v			~	-	÷.,
<													-0	A
									>	<		>	. —	_
General	I Status Resource	ces Relationships Co	odes Notebook Ste	eps Feedback WP	s & Docs	Expenses Summ	nary		>	<		>	->	_
<b></b>		· · · ·			s & Docs	Expenses Summ	nary					> -	. —	Pr
÷	Activity	y A1010	In Hard F	Rock					> Project Mangale			>	-	Pr
Resour	Activity Irce ID Name	y A1010	In Hard F		nits / Time	Budgeted Un	iits					>	-	Pr
Resour	Activity Ince ID Name Jwheeler tipper 10v	y A1010 wheeler tipper	In Hard F Primary Resource	Rock	nits / Time 3.00/d	Budgeted Un 135.	iits 00					> 	-	Pr
Resour Pesour Pesour Resour	Activity irce ID Name wheeler tipper.10v wheeler tipper.6wh	A1010 wheeler tipper heeler tipper	In Hard F	Rock	nits / Time 3.00/d 3.00/d	Budgeted Un 135. 135.	nits 00 00					>	-	Pr
Resour Pesour P 6 v P Hitz	Activity Ince ID Name Wheeler tipper.10v wheeler tipper.6wh tachi breakers.Hitao	A1010 wheeler tipper heeler tipper	Primary Resource	Rock	nits / Time 3.00/d 3.00/d 2.00/d	Budgeted Un 135. 135. 90.	iits 00 00 00					>	-	Pr
Resour Participation of the second Participation of the se	Activity Ince ID Name Wheeler tipper.10v wheeler tipper.6wh tachi breakers.Hitad	A1010 wheeler tipper heeler tipper	Primary Resource	Rock	nits / Time 3.00/d 3.00/d 2.00/d 2.00/d	Budgeted Un 135. 135. 90. 90.	aits 00 00 00 00					>	-	Pr
Resour Part 10 Part	Activity ince ID Name iwheeler tipper 10v wheeler tipper 6wh tachi breakers.Hitao B.JCB ason.mason	y A1010 wheeler tipper heeler tipper chi breakers	Primary Resource	Rock	nits / Time 3.00/d 3.00/d 2.00/d 2.00/d 4.00/d	Budgeted Un 135. 135. 90. 90. 180.	its 00 00 00 00 00 00	_				>	-	Pr
Resour Part 10 Part	Activity ince ID Name iwheeler tipper.10v wheeler tipper.6wh tachi breakers.Hitao B.JCB ason.mason oject Engineer.Proje	y A1010 wheeler tipper heeler tipper chi breakers ect Engineer	Primary Resource	Rock	nits / Time 3.00/d 3.00/d 2.00/d 2.00/d 4.00/d 1.00/d	Budgeted Un 135. 135. 90. 90. 180. 45.	its 00 00 00 00 00 00 00					>	-	Pr
Resour Part 100 Part 6 w Part 100 Part 100	Activity wheeler tipper.10v wheeler tipper.6wh tachi breakers.Hitao B.JCB ason.mason oject Engineer.Proje te engineer.site eng	y A1010 wheeler toper heeler toper chi breakers ect Engineer gineer	Primary Resource	Rock	nits / Time 3.00/d 3.00/d 2.00/d 2.00/d 4.00/d 1.00/d 3.00/d	Budgeted Un 135. 135. 90. 90. 180. 45. 135.	nits	_				>	-	Pr
Resour Participation Participa	Activity Ince ID Name Wheeler tipper.10v wheeler tipper.6wh tachi breakers.Hitad	A1010 wheeler tipper heeler tipper	Primary Resource	Rock	nits / Time 3.00/d 3.00/d 2.00/d 2.00/d	Budgeted Un 135. 135. 90. 90.	aits 00 00 00 00					>		-
Resour Part 100 Part 6 w Part 100 Part 100	Activity wheeler tipper.10v wheeler tipper.6wh tachi breakers.Hitao B.JCB ason.mason oject Engineer.Proje te engineer.site eng	y A1010 wheeler toper heeler toper chi breakers ect Engineer gineer	Primary Resource	Rock	nits / Time 3.00/d 3.00/d 2.00/d 2.00/d 4.00/d 1.00/d 3.00/d	Budgeted Un 135. 135. 90. 90. 180. 45. 135.	nits	_				>	-	1
Resour Point Point Point Pro Ste	Activity ince ID Name iwheeler tipper.10v wheeler tipper.6wh tachi breakers.Hitao B.JCB ason.mason oject Engineer.Proje	y A1010 wheeler toper heeler toper chi breakers ect Engineer gineer	Primary Resource	Rock	nits / Time 3.00/d 3.00/d 2.00/d 2.00/d 4.00/d 1.00/d	Budgeted Un 135. 135. 90. 90. 180. 45.	nits					>	-	
Resour Part 100 Part 6 w Part 100 Part 100	Activity wheeler tipper.10v wheeler tipper.6wh tachi breakers.Hitao B.JCB ason.mason oject Engineer.Proje te engineer.site eng	y A1010 wheeler toper heeler toper chi breakers ect Engineer gineer	Primary Resource	Rock	nits / Time 3.00/d 3.00/d 2.00/d 2.00/d 4.00/d 1.00/d 3.00/d	Budgeted Un 135. 135. 90. 90. 180. 45. 135.	nits	_				>	-	F
Resour Part 100 Part 6 w Part 100 Part 100	Activity wheeler tipper.10v wheeler tipper.6wh tachi breakers.Hitao B.JCB ason.mason oject Engineer.Proje te engineer.site eng	y A1010 wheeler toper heeler toper chi breakers ect Engineer gineer ilied Labor	Primary Resource	Rock	nits / Time 3.00/d 3.00/d 2.00/d 2.00/d 4.00/d 1.00/d 3.00/d	Budgeted Un 135. 135. 90. 90. 180. 45. 135.	nits					>	-	P



After assigning the required resources the resources should be levelled to know the requirement and the resources which are over allocated. It helps to manage the resources while execution of activity.

Primavera : Mangalo

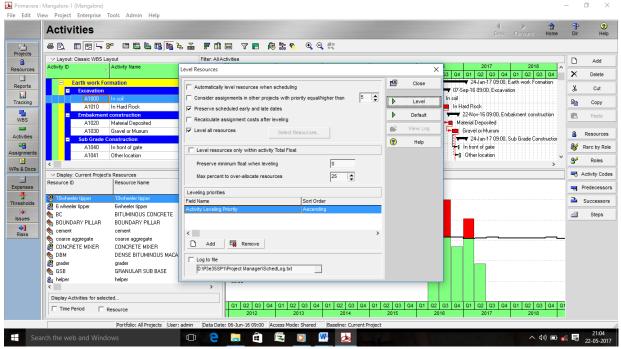


Fig 4.3.4 Window Showing the Starting Of Resource Levelling

Once the levelling is done recalculation should be done. If activity is not progressed the planned cost, remaining cost and completion cost all will be equal. Recalculating cost option will be used when resources costing increases during execution.

	Activities								Back	Forward Home	¶P Dir.	C He
5	60.054	er 🗆 🗳 💺 🖪 🔽 🗞 i	. <b>F (1) 📼</b> 🦷	7 🗖 🗖	B 🏗 🍋	• • •						
ects	✓ Layout: Classic WBS Li	ayout	Filter: All Activities								n	Add
urces	Activity ID	Activity Name	Budgeted Total Cost	Original R Duration		edule % Start Complete	Finish A	Q1 Q2	12 2013 Q3 Q4 Q1 Q2 Q3 Q	2014 A		Delete
	= Total		Rs127,583,950	480	480	0% 06Jun-16 09:00	18-Dec-17		<u>u</u> 3 u4 u1 u2 u3 u	4 u1 u2 u3 u		
orts	<ul> <li>Mangalore</li> </ul>		Rs127,583,950	480	480	0% 06-Jun-16 09:00	18-Dec-17				×	Cut
ng	E Earth work Fo	rmation	Rs15.810.100	199	199	0% 06Jun-16 09:00	24-Jan-17				8	Copy
	Excavation		Rs8,466,250	80	80	0% 06Jun-16 09:00	07-Sep-16				_	
5	A1000	In soil	Rs2,852,500	35	35	0% 06Jun-16 09:00	16-Jul-16 (					Paste
	A1010	In Hard Rock	Rs5,613,750	45	45	0% 16Jul-16 09:00	07-Sep-16				0	-
es		construction Recale	ulate Assignment Costs					×			8	Resourc
	A1020 A1030	Material Deposited Gravel or Murrum					<b>F</b> ⊠	Close			8	Rarc by I
nents		Construction (Inc.	alculation options					Close			84	Roles
locs	A1040	In front of gate	Synchronize Overtime Fa	ctor while re	calculating co	st		Recalculate			<u> </u>	Rules
003	A1041	Other location						Recalculate		×	- <b>-  - A</b>	Activity C
es	<						(?)	Help	-	>		Predeces
	V Display: Current Project							neip	Open Projects Only		_	
olds	Resource ID	Resource Name									<b>-</b>	Success
	R 10wheeler tipper	10wheeler tipper	Nonlabor				1.00	11 230.00	Actual Units		- 21	Steps
:S	6 wheeler tipper	6wheeler tipper	Nonlabor				1.00		Remaining Early Units		_	
s	RC BC	BITUMINOUS CONCRETE	Material	emt			8.00	- 200.00 · · ·	Overallocated Early Units			
•	😽 BOUNDARY PILLAR	BOUNDARY PILLAR	Material	nos			8.00		Limit			
	🍖 cement	cement	Material	bags			8.00	150.00			÷	
	🍖 coarse aggregate	coarse aggregate	Material	loads			8.00					
	CONCRETE MIXER	CONCRETE MIXER	Nonlabor				1.00	+ 100.00 ····				
	🗞 DBM 🔗 grader	DENSE BITUMINOUS MACADEM grader	Material Nonlabor	cmt			8.00 1.00 ¥					
	<	grader	Noniabor				>	- 50.00 · · · ·				
	Display Activities for selec	sted										
	Time Period	Resource						Q1 Q2 201	Q3 Q4 Q1 Q2 Q3 Q 12 2013	4 Q1 Q2 Q3 Q4 2014	1 1	

Fig 4.3.5 Window Showing the Recalculation after Resource Levelling

#### V. RESULT AND DISCUSSION

### **5.1 GENEREAL**

In this road construction project some of the results obtained from the software are listed below.

- Gantt chart
- Resource graph
- Reports

#### **5.2 GANTT CHART**

Gantt chart can be said as the graphical representation of the activities with duration which shows the inter

relationship between each other. It is very helpful in planning, scheduling and monitoring progress in a project Detailed Gantt chart view represents the schedule that which is done in proper planning and co-ordination in between the activities. Mainly in this we could know the activities which are critical which can be taken care in the stage of execution. In this the highlighted red colour shows the activities which shows critical path and which should be taken extra care while execution so that it doesn't delay the project by providing the resources required so that it does not affect the project completion.

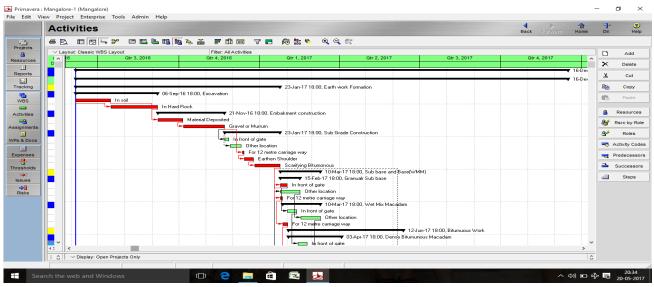


Fig 5.2 Gantt chart view of the current project in primavera

### **5.3 RESOURCE GRAPH**

Resource graph represents the resource usage level can be known the peak and low demand of the resource for the activities can be known. The over allocated of resources can also be known after levelling the resource.

	Activities														Back	Forward	Home	P Dir.	Telp
ojects	- R. E. E.		🌭 📧 📧 🐱	🚠 루 🗘 I	. 7	- 🕫 🛙	a 🍫 🧕		2										
3	Classic WE	S Layout 2012	2013	Filter: All Ac	tivities	2015		2016		2017		2018	2019	_	2020		2021		Add
ources		Q1 Q2 Q3			3 Q4 Q1	Q2 Q3 C			4 Q1		24 01 0	2 Q3 Q4	Q1 Q2 C			04 01	02 03	×	Delete
ports	= Total											17 09:00, T						ж	Cut
cking	🗖 🗖 Mangal 🗸											17 09:00, M					~		Сору
5	< >> ✓ Display: Current	< Display: Open	Projecto Och														>	100	Paste
BS	Resource ID	Oisplay: Open	Projects Only																
ivities	3 10wheeler tippe	Ac	tual Units	1														8	Resourc
-8	😤 6 wheeler tippe		maining Early Units															8	Rarc by R
nments	SOUNDARY PI	Ov Lin	erallocated Early Units	•														84	Roles
& Docs	🍖 cement																		Activity Co
enses	Representation of the second secon	200.00																tree of	Predecess
8-	🝖 ОВМ																		Successo
sholds	😤 grader 🍖 GSB	150.00																-	Steps
sues	🗞 helper																		этера
<b>isks</b>	Hitachi breaker Hitachi breaker Hitachi breaker																		
	🚜 JCB	100.00																	
	🛃 loader 🍇 mason						_												
	🛃 MechanicalPov	50.00																	
	Msand V																		
	Display Activities fo																		
	Time Period	Q1 Q2 Q3 2012		04 01 02 0	3 Q4 Q1				4 Q1						1 02 03	04 01	Q2 Q3 0		
		2012	2013	2014		2015		016		2017		2018	2019		2020		2021		

Fig 5.3 Resource bar graph view of the current project in primavera

### **5.4 REPORTS**

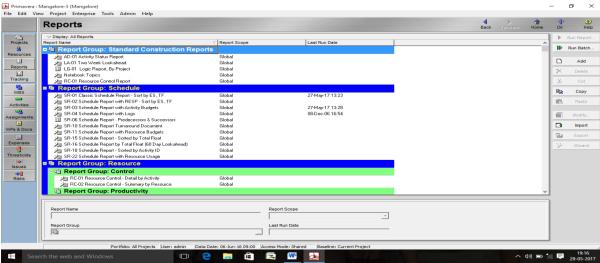


Fig 5.4 List of Reports Which Could Be Taken In Primavera

The purpose of report documentation of the project is to provide a monitoring guidance for the project manager and site engineers for easy execution. Each report in the software generated will have the overall view of the project with the requirements needed. Reports are grouped so that it helps to view and take the print of the required report document. By collecting all the reports it will be easy to maintain the documents of the project and helps for execution.

#### VI. CONCLUSION

In the present scenario there is an immensely increase in demand for the road construction projects due to the rate of development in India which is increasing day by day .in India as we have observed there are many underperforming projects which is effecting on time and cost.to overcome all the facts that are effecting the construction of project with poor performance there we should include proper planning and scheduling techniques to have a good and effective performance of the construction economically. So to include the best planning and scheduling techniques we can use Primavera P6 for the minimum duration construction of road construction. Primavera P6 gives a proper project management solution for the planning and scheduling team of the enterprise. Some of the points for the conclusion are following

□ The calendar's will help for setting the targets to the contractor which plays a vital role in execution of project

 $\square$  By activity sequencing and proper planned interrelationship between the activities the project duration can be managed without any delay.

□ The Gantt charts will be a clear picture for the site engineers for the easy execution of activity and have a prepared for the upcoming activities.

□ Line of balance is a graphical based representation whereas CPM is chart based representation which gives easy representation of critical activities

□ CPM is very simplest and easiest method for scheduling

 $\Box$  The security levels in this software for the projects are very high.

 $\Box$  By allocating the resources as needed for the activity wastages of resources can be avoided.

□ The resource graph which is obtained for the materials will help the contractor to manage the material requirements for the activities.

#### VII. FUTURE SCOPE

- Planning, scheduling and resource optimizations can be used for all construction work which helps for the economical and proper execution.
- The control over resource wastage and loss in budgets could be identified.

- By using Primavera software tracking, cost management and much other helpful management can be adopted.
- By using primavera multi projects could be handled in a centralized location by developing security passwords.
- This also helps in analysing the risks in the projects

#### REFERENCE

- T. Subramani, M.Shekar International Journal Of Application Or Innovation In Engineering Management Volume 4 Issue 5, May 2015.
   "Preplanning And Scheduling Of Road Construction By Using Ppm"
- T.Siva Nagaraju, Sri Lakshmana Kumar.IRF International Conference, 22nd May, 2016,
   "Schedule And Resources Optimization Using Primavera In Metro Rail Project"
- [3] K Swarna Kumari And J Vikranth International Journal Of Engineering Research And Application Volume 2, Issue 4 July –August 2012"A Study On Resource Planning In Highway Construction Projects"
- [4] Balaji G V And S. Ravi Shankar International Journal Of Engineering Research & Technology (IJERT) ISSN: 2278-0181 Vol. 4 Issue 03, March-2015"Suitability Of Linear Scheduling Over Cpm In Scheduling Highway Projects"
- [5] By Y.R.Anbhule And Prof. M.B.Kumthekar Iosr Journal Of Mechanical And Civil Engineering Issn: 2278-1684, Pp: 01-03"3d Equipment Management System For Highway Construction Projects: Conceptual Design"
- [6] Rhuta Joshi And Prof V.Z. Patil International Journal Of Science And Research Volume 4 Issue 5 May 2015. "Resource Scheduling Of Construction Project: Case Study"